

Custom Panels & Gates

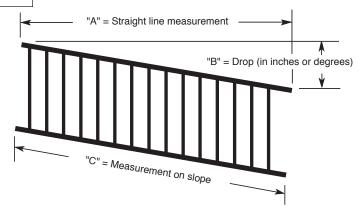
HILLSIDE (BIASED) PANELS OR GATES

When ordering hillside (biased) panels or gates, specify the following:

- 1. Panel height and -
- 2. Style and -
- 3. Drop in inches or degrees ("B") and -
- 4. Straight line measurement ("A") or -
- 5. Measurement on slope ("C")

When ordering Aristocrat or Modern style, specify which side of the panel or gate is the high side as viewed from outside the fence line.

Add per lineal foot — \$



TAPERED PANEL OR GATE

Pre-manufactured tapered panels can simplify an otherwise difficult installation.

When ordering:

SPECIFY height of BOTH ends of the panel or gate. SPECIFY which rail (TOP or BOTTOM) tapers.

When using Aristocrat or Modern style, SPECIFY which end of the panel or gate is tallest (left end or right end) as you view the taper from outside the fence line.

Add to Non-standard prices.

Add per lineal foot — \$

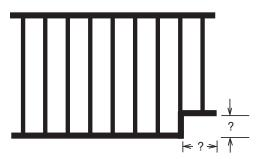


NOTCHED PANEL OR GATE

Panel notches are manufactured in any panel or gate.

When ordering, specify HEIGHT and WIDTH of notch.

When using Aristocrat or Modern style, specify which end of the panel or gate is notched. (View from outside fence line.) Add to Non-standard prices. Add per notch — \$



CURVED PANELS

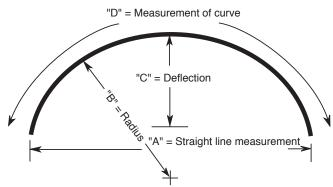
When ordering curved panels or gates, you must be able to give at least one of the following combinations of measurements:

- 1. Straight line and deflection measurement ("A" & "C")
 - or —
- 2. Radius and measurement of the curve ("B" & "D")

— or —

3. Deflection and measurement of the curve ("C" & "D") When ordering Aristocrat or Modern style, specify if the pickets are on the inside or the outside of the curve. Add per lineal foot — \$

© 2008 BUILDERS FENCE CO., INC.



PRICES SUBJECT TO CHANGE WITHOUT NOTICE

8530 UNSWORTH AVE. SACRAMENTO, CA 95828-1009 1-916-381-4065

13111 DAHLIA ST. FONTANA, CA 92337-6902 1-909-350-9040

8937 SAN FERNANDO RD. SUN VALLEY, CA 91352-1410 1-818-504-3700

1265 N. CUYAMACA ST. EL CAJON, CA 92020-1549 1-619-449-0333

10010 PORTLAND AVE. TACOMA, WA 98445-3956 1-253-535-5500





ARCHING OR SWOOPING OF RAILS ON GATES OR PANELS

This application is available only on 1", 1-1/2", or 2" square tubular rails only. The prices listed below are ADDED to NON-STANDARD prices.

When ordering custom applications, allow for additional manufacturing time.

Contact your salesperson for pricing on rails only, not welded in gates.

SIMPLE ARCHING or SWOOPING TOPS Single Rail

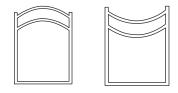
Add to Non-Standard prices.

Opening	1" frame	1-1/2" frame	2" frame
0 - 10' 11' - 20'			
21' - 30'			

SIMPLE ARCHING or SWOOPING TOPS

Double Rail

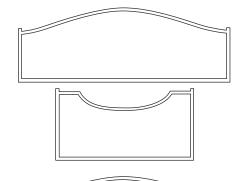
Add to Non-Standard prices.



Opening	1" frame	1-1/2" frame	2" frame
0 - 10' 11' - 20'			
21' - 30'			

COMPOUND ARCHING or SWOOPING TOPS Single Rail

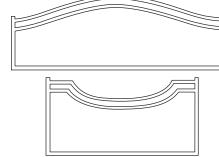
Add to Non-Standard prices.



Opening	1" frame	1-1/2" frame	2" frame
0 - 10' 11' - 20' 21' - 30'			

COMPOUND ARCHING or SWOOPING TOPS Double Rail

Add to Non-Standard prices.



Opening	1" frame	1-1/2" frame	2" frame
0 - 10' 11' - 20' 21' - 30'			

See page 6 for addition of pickets and/or circles between rails.

© 2008 BUILDERS FENCE CO., INC.

PRICES SUBJECT TO CHANGE WITHOUT NOTICE

8530 UNSWORTH AVE.	13111 DAHLIA ST.	8937 SAN FERNANDO RD.	1265 N. CUYAMACA ST.	10010 PORTLAND AVE.
SACRAMENTO, CA 95828-1009	FONTANA, CA 92337-6902	SUN VALLEY, CA 91352-1410	EL CAJON, CA 92020-1549	TACOMA, WA 98445-3956
1-916-381-4065	1-909-350-9040	1-818-504-3700	1-619-449-0333	1-253-535-5500



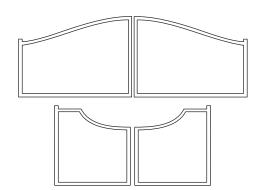
Arching / Swooping

COMPOUND ARCHING or SWOOPING TOPS

Single Rail — Double Drive

Add to Non-Standard gate prices.

Opening	1" frame	1-1/2" frame	2" frame
0 - 10' 11' - 20'			
21' - 30'			

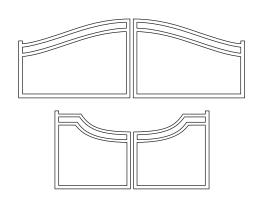


COMPOUND ARCHING or SWOOPING TOPS

Double Rail — Double Drive

Add to Non-Standard gate prices.

Opening	1" frame	1-1/2" frame	2" frame
0 - 10' 11' - 20'			
21' - 30'			

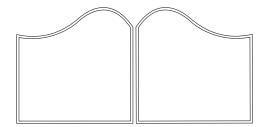


SCALLOPED COMPOUND ARCHING TOPS

Single Rail — Double Drive

Add to Non-Standard gate prices.


Opening	1" frame	1-1/2" frame	2" frame
11' - 20'			



ARCHING or SWOOPING OF PICKETS ONLY

Available in Aristocrat, Guardian and Modern only. Add to Non-Standard panel or gates prices.

Price per lineal foot — \$





See page 6 for addition of pickets and/or circles between rails.

© 2008 BUILDERS FENCE CO., INC.

PRICES SUBJECT TO CHANGE WITHOUT NOTICE

8530 UNSWORTH AVE.	13111 DAHLIA ST.	8937 SAN FERNANDO RD.	1265 N. CUYAMACA ST.	10010 PORTLAND AVE.
SACRAMENTO, CA 95828-1009	FONTANA, CA 92337-6902	SUN VALLEY, CA 91352-1410	EL CAJON, CA 92020-1549	TACOMA, WA 98445-3956
1-916-381-4065	1-909-350-9040	1-818-504-3700	1-619-449-0333	1-253-535-5500



Custom Flame Cutting

3/16" thick up to 2" thick steel

Fax or mail your design

for a quotation.



A VARIETY OF STANDARD STYLES OF LETTERS AND NUMBERS IS AVAILABLE AT YOUR REQUEST.

AB & DEF G

1 2 3 4









© 2008 BUILDERS FENCE CO., INC.

PRICES SUBJECT TO CHANGE WITHOUT NOTICE

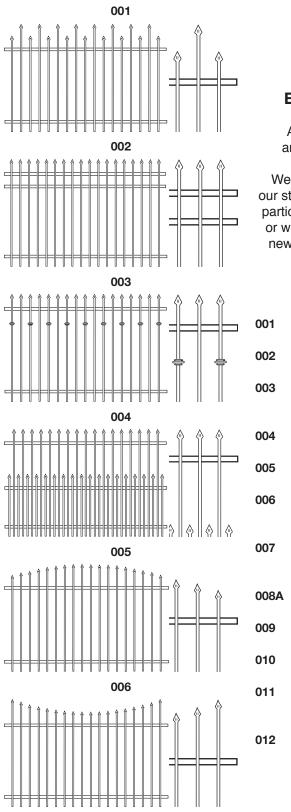
8530 UNSWORTH AVE. SACRAMENTO, CA 95828-1009 1-916-381-4065

13111 DAHLIA ST. FONTANA, CA 92337-6902 1-909-350-9040 8937 SAN FERNANDO RD. SUN VALLEY, CA 91352-1410 1-818-504-3700

1265 N. CUYAMACA ST. EL CAJON, CA 92020-1549 1-619-449-0333 10010 PORTLAND AVE. TACOMA, WA 98445-3956 1-253-535-5500



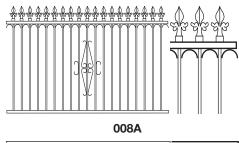
Custom Designs



Beautiful & **Elegant Variations**

Available in residential and commercial grades.

We will gladly modify any of our styles to accommodate your particular problems or designs, or we will fabricate an entirely new look based on your own specifications.



007



Aristocrat style with alternating height pickets Aristocrat style with double top rail Aristocrat style with cast iron knuckle every other 010 picket Aristocrat style with



Available in Rose, Grape, Oak, Bird of Paradise and other styles to choose from.

Empire style with cast iron finials and steel scroll work

doggie pickets

arching pickets

Aristocrat style with

Aristocrat style with

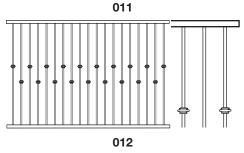
swooping pickets

Regal style with horizontal castings Regal style with double top rail and "C" scrolls

Regal style with cast iron balcony scrolls

Regal style with two rows of cast iron knuckles every other picket

Regal style with double top and bottom rails with circles between rails



© 2008 BUILDERS FENCE CO., INC.

PRICES SUBJECT TO CHANGE WITHOUT NOTICE

8530 UNSWORTH AVE. SACRAMENTO, CA 95828-1009 1-916-381-4065

13111 DAHLIA ST. FONTANA, CA 92337-6902 1-909-350-9040


8937 SAN FERNANDO RD. SUN VALLEY, CA 91352-1410 1-818-504-3700


1265 N. CUYAMACA ST. EL CAJON, CA 92020-1549 1-619-449-0333

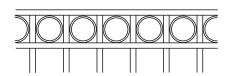
10010 PORTLAND AVE. TACOMA, WA 98445-3956 1-253-535-5500



Special Welded Applications







Castings applied to rails.

Castings applied to pickets.

Circles and pickets applied to rails. NOTE: Dose not include price of extra rail.

CASTINGS & CIRCLES

Add to the price per lineal foot of the material

Application	Installed to picket	Installed to rail
#217, #217 w/ball, #215, #218, #227 Castings installed	per ft.	per ft.
#260, #270 Castings installed	per ft.	per ft.
#9-Y, #671AF Casting installed	per ft.	per ft.
Circles installed	per ft.	per ft.
Pickets installed between rails	N/A	per ft.
#51 Knuckle installed	per ft.	N/A

Castings are available in several styles. See ACCESSORIES section (page 3) for more information. Installed prices include the castings, circles, or pickets.

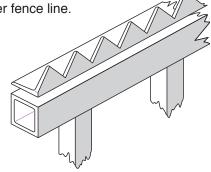
SECURITY LOAFER TOP RAIL

1-1/2" x 1-1/2" x 3/16" angle iron with saw tooth pattern.

Utilized on top of a fence or gate rail to prevent or discourage climbing over fence line. For security applications only.

Not for use on residential fencing or on fencing below 6 feet in height.

Add per lineal foot of fence or gate — \$



© 2008 BUILDERS FENCE CO., INC.

PRICES SUBJECT TO CHANGE WITHOUT NOTICE

8530 UNSWORTH AVE.	13111 DAHLIA ST.	8937 SAN FERNANDO RD.	1265 N. CUYAMACA ST.	10010 PORTLAND AVE.
SACRAMENTO, CA 95828-1009	FONTANA, CA 92337-6902	SUN VALLEY, CA 91352-1410	EL CAJON, CA 92020-1549	TACOMA, WA 98445-3956
1-916-381-4065	1-909-350-9040	1-818-504-3700	1-619-449-0333	1-253-535-5500

Replaces: Effective: Page 6




Arching / Swooping

ARCA ROLLING GATES

Height at Tallest Point

Opening	6'	7'	8'
16'			
18'			
20'			
22'			
20' 22' 24'			




Gates are manufactured with 2" top rail and sides with a 2" x 4" bottom rail (4" view), 3/4" sq. pickets and 4" picket spacing. Old style gates with square bottom rail and old style wheel boxes are available upon request.

Note: Ground clearance reduced to 2". Call for pricing on custom variations.

DIPLOMAT ROLLING GATES

Height at Tallest Point

Opening	6'	7'	8'
16'			
18'			
20'			
22'			
24'			



PRICE INCLUDES GATES AS SHOWN

2 — Pressed Steel Caps

1 - Roller Assembly

1 - Industrial Slide Gate Latch

2 - 6" V-Groove Wheels

1 - "V" Track with J-Bolts or Tabs

 $\ensuremath{\texttt{©}}$ 2008 BUILDERS FENCE CO., INC.

PRICES SUBJECT TO CHANGE WITHOUT NOTICE

8530 UNSWORTH AVE.	13111 DAHLIA ST.	8937 SAN FERNANDO RD.	1265 N. CUYAMACA ST.	10010 PORTLAND AVE.
SACRAMENTO, CA 95828-1009	FONTANA, CA 92337-6902	SUN VALLEY, CA 91352-1410	EL CAJON, CA 92020-1549	TACOMA, WA 98445-3956
1-916-381-4065	1-909-350-9040	1-818-504-3700	1-619-449-0333	1-253-535-5500



Special Welded Applications

OUTRIGGERS and MITERED CORNERS

Outriggers are utilized on larger rolling gates for additional stability. Outrigger will be manufactured of 1-1/2" or 2" square tubing to match the gate frame size.

Add per outrigger set - \$ (includes two 6" rubber wheels).

Outriggers are field welded to gate. Mitered corners are manufactured by special order only. Welds are ground to smooth finish.

Add per mitered corner — \$

WHEEL BOX with WHEEL (welded into gate)

- 6" Rubber wheel assembly
- 8" Rubber wheel assembly
- 4" Malleable V-Groove wheel assembly
- 6" Malleable V-Groove wheel assembly

(Add price per each wheel box assembly)

LOCK BOXES (welded into gate)

Single hole Lockbox Double hole Lockbox (Add price per each lockbox)

When lockbox is utilized, it is recommended that 1" x 3/16" flat strap be installed horizontally and welded to each picket in order to prevent forced entry. (See illustration)

1" x 3/16" flat strap installed — add \$ per lineal foot of gate

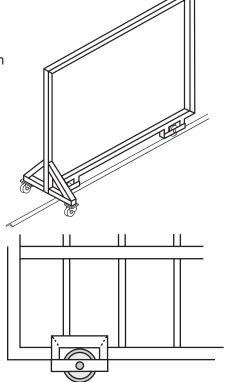
SLIDE GATE TAIL

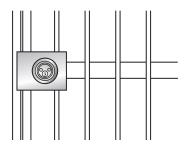
(welded into gate)


Slide Gate Tail (2' high x 3' long), is necessary on gates using an electric gate operator. It is used to supply additional length only. When ordering, specify which side of the gate requires a tail (left side or right side) as viewed from outside the fence line.

1-1/2" Square tubular tail 2" Square tubular tail

Ask your salesperson for special lettering welded into gate.







 \circledcirc 2008 BUILDERS FENCE CO., INC.

PRICES SUBJECT TO CHANGE WITHOUT NOTICE

8530 UNSWORTH AVE. SACRAMENTO, CA 95828-1009 1-916-381-4065 1-909-350-9040 8937 SAN FERNANDO RD. SUN VALLEY, CA 91352-1410 1-818-504-3700 1-818-504-3700 1-619-449-0333 1-253-535-5500



Trussing & Special Picket Spacing

TRUSSING

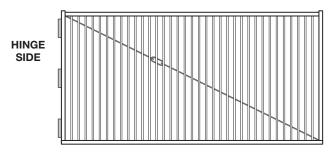
Diagonal Trussing or V-Trussing

Add \$ per lineal foot of gate.

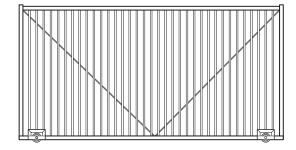
Price includes:

3/4" square tubing 3/16" x 1" flat strap 1/2" round bar 5/8" round bar

For each turnbuckle, add \$







V- TRUSS USED ON ROLLING GATES

SPECIAL PICKET SPACING

(ADD TO "non-standard price" per lineal foot)

Spacing	Picket size	2'	3'	4'	5'	6'	7'	8'
2-1/2" 2-3/8"	1/2" sq. 5/8" sq.							

(SUBTRACT FROM "non-standard price" per lineal foot)

Spacing	Picket size	2'	3'	4'	5'	6'	7'	8'
5-1/2" 5-3/8"	1/2" sq. 5/8" sq.							

© 2008 BUILDERS FENCE CO., INC.

PRICES SUBJECT TO CHANGE WITHOUT NOTICE

8530 UNSWORTH AVE.	13111 DAHLIA ST.	8937 SAN FERNANDO RD.	1265 N. CUYAMACA ST.	10010 PORTLAND AVE.
SACRAMENTO, CA 95828-1009	FONTANA, CA 92337-6902	SUN VALLEY, CA 91352-1410	EL CAJON, CA 92020-1549	TACOMA, WA 98445-3956
1-916-381-4065	1-909-350-9040	1-818-504-3700	1-619-449-0333	

Replaces: Effective: Page 9